ECHOTEL® 940/941

Installation and Operating Manual



Ultrasonic

Level

Switches




UNPACKING

Unpack the instrument carefully. Make sure all components have been removed from the foam protection. Inspect all components for damage. Report any concealed damage to the carrier within 24 hours. Check the contents of the carton/crates against the packing slip and report any discrepancies to Magnetrol. Check the nameplate model number to be sure it agrees with the packing slip and purchase order. Check and record the serial number for future reference when ordering parts.

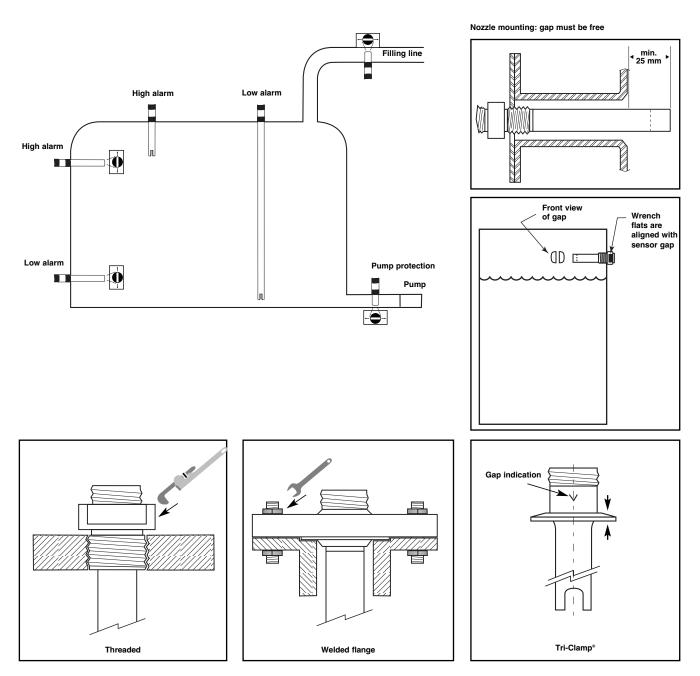


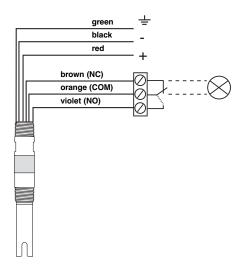
These units are in compliance with:

- 1. The EMC directive 2014/32/EU. The units have been tested to EN 61326: 1997 + A1 + A2
- The PED directive 97/23/EC (pressure equipment directive). Safety accessories per category IV module H1.



MOUNTING

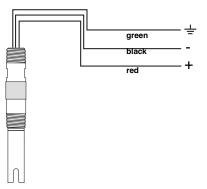




OUTPUT

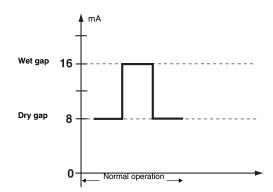
Level	Relay	Wiring
	De-energized	NO (Violet) COM (Orange) NC (Brown)
	Energized	NO (Violet) COM (Orange) NC (Brown)

IMPORTANT: When power is lost or gap is dry; the relay de-energizes.



OUTPUT

Level	Current
	8 mA (± 1 mA)
	16 mA (± 1 mA)



SPECIFICATIONS

PERFORMANCE SPECIFICATIONS

Description	Specification
Response time	0,5 s typical
Repeatability	± 2 mm (0.078")
Ambient Temperature	-40 °C up to +85 °C (-40 °F up to +185 °F)
Humidity	0-99 %, non condensing
Electromagnetic Compatibility	Meets CE requirements (EN-61326: 1997 + A1 + A2) and in compliance with Directive 2014/32/EU

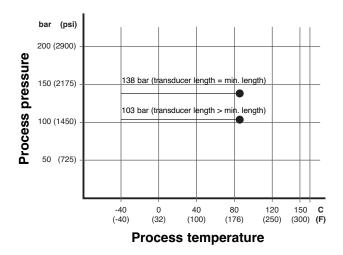
PHYSICAL/FUNCTIONAL SPECIFICATIONS

Description		Specification
Input voltage		12 - 35 V DC
Power consumption		< 1 W
Signal output	Current Shift	8 mA (± 1 mA) - dry gap or 16 mA (± 1 mA) - wet gap
Signal output	Relay	SPDT: 1 A @ 30 V DC
Potted cable		45 cm (18") flying leads of 18 AWG wires
Net Weight		510 g (unit with 3/4" NPT transducer and shortest length)

TRANSDUCER SPECIFICATIONS

Description	Specification	
Material	316/316L SST (1.4401/1.4404)	
Mounting	Threaded (NPT/BSP) – Flanged (ANSI) – Hygienic (Tri-Clamp®)	
Actuation length	From 3 cm up to 250 cm (1.2" up to 98.4")	
Operating process temp.	-40 °C up to +85 °C (-40 °F up to +185 °F)	
Max pressure	103 bar @ +85 °C (1500 psi @ +185 °F) - transducer length > min. length 138 bar @ +85 °C (2000 psi @ +185 °F) - transducer length = min. length Flanged models are downrated to the design pressure of the selected flange	

TEMPERATURE/PRESSURE RATING



MODEL IDENTIFICATION

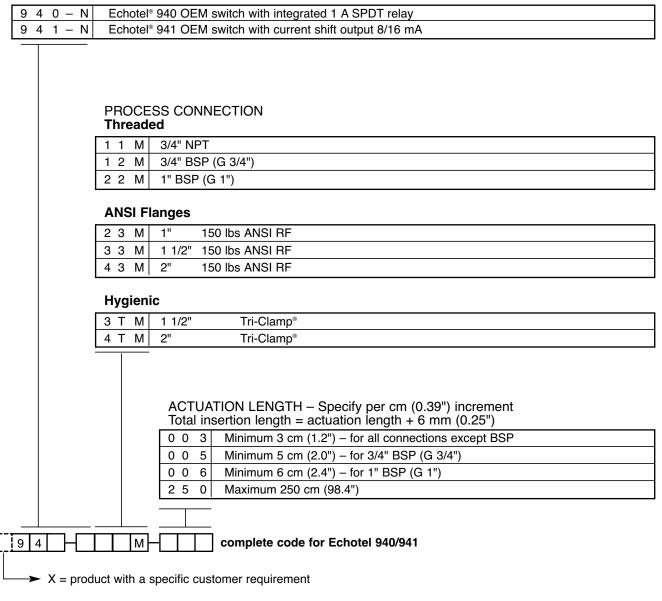
A complete measuring system consists of:

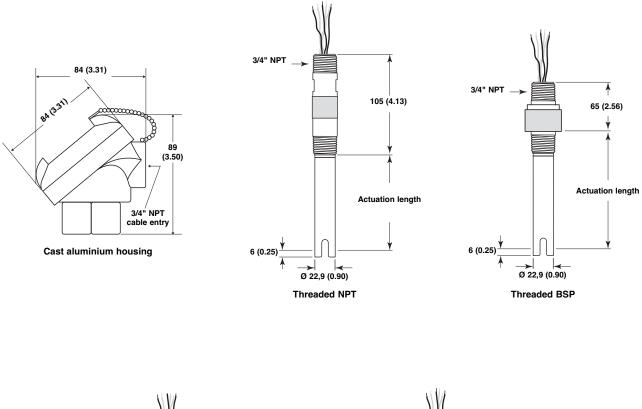
1. One code for electronics and transducer

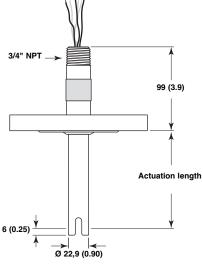
2. OPTION: Standard cable length is 45 cm (18"). Specify cable length separately when a longer cable is required.

3. OPTION: 052-7012-002: code for Echotel 941 cast aluminium housing with terminal block, 3/4" NPT cable entry, IP 65 052-7012-003: code for Echotel 940 cast aluminium housing with terminal block, 3/4" NPT cable entry, IP 65

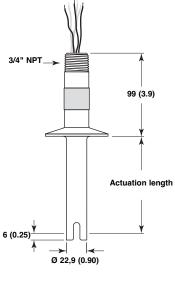
BASIC MODEL NUMBER











Tri-Clamp[®]

IMPORTANT

SERVICE POLICY

Owners of Magnetrol products may request the return of a control; or, any part of a control for complete rebuilding or replacement. They will be rebuilt or replaced promptly. Magnetrol International will repair or replace the control, at no cost to the purchaser, (or owner) other than transportation cost if:

- a. Returned within the warranty period; and,
- b. The factory inspection finds the cause of the malfunction to be defective material or workmanship.

If the trouble is the result of conditions beyond our control; or, is **NOT** covered by the warranty, there will be charges for labour and the parts required to rebuild or replace the equipment.

In some cases, it may be expedient to ship replacement parts; or, in extreme cases a complete new control, to replace the original equipment before it is returned. If this is desired, notify the factory of both the model and serial numbers of the control to be replaced. In such cases, credit for the materials returned, will be determined on the basis of the applicability of our warranty.

No claims for misapplication, labour, direct or consequential damage will be allowed.

RETURNED MATERIAL PROCEDURE

So that we may efficiently process any materials that are returned, it is essential that a "Return Material Authorisation" (RMA) form will be obtained from the factory. It is mandatory that this form will be attached to each material returned. This form is available through Magnetrol's local representative or by contacting the factory. Please supply the following information:

- 1. Purchaser Name
- 2. Description of Material
- 3. Serial Number and Ref Number
- 4. Desired Action
- 5. Reason for Return
- 6. Process details

Any unit that was used in a process must be properly cleaned in accordance with the proper health and safety standards applicable by the owner, before it is returned to the factory.

A material Safety Data Sheet (MSDS) must be attached at the outside of the transport crate or box.

www.magnetrol.com

All shipments returned to the factory must be by prepaid transportation. Magnetrol will not accept collect shipments. All replacements will be shipped Ex Works.

UNDER RESERVE OF MODIFICATIONS



		SUPERSEDES: May	/ 2012
	BENELUX FRANCE	Heikensstraat 6, 9240 Zele, België -Belgique Tel. +32 (0)52.45.11.11 • Fax. +32 (0)52.45.09.93 • E-Mail: info@magnetrol.t	be
	DEUTSCHLAND	Alte Ziegelei 2-4, D-51491 Overath Tel. +49 (0)2204 / 9536-0 • Fax. +49 (0)2204 / 9536-53 • E-Mail: vertrieb@magne	trol.de
	INDIA	B-506, Sagar Tech Plaza, Saki Naka Junction, Andheri (E), Mumbai - 400072 Tel. +91 22 2850 7903 • Fax. +91 22 2850 7904 • E-Mail: info@magnetrolindia	a.com
	ITALIA	Via Arese 12, I-20159 Milano Tel. +39 02 607.22.98 • Fax. +39 02 668.66.52 • E-Mail: mit.gen@magnetrol.it	
	RUSSIA	198095 Saint-Petersburg, Marshala Govorova street, house 35A, office 427 Tel. +7-812.702.70.87 • E-Mail: info@magnetrol.ru	
	U.A.E.	DAFZA Office 5EA 722 • PO Box 293671 • Dubai Tel. +971-4-6091735 • Fax +971-4-6091736 • E-Mail: info@magnetrol.ae	
	UNITED KINGDOM	Unit 1 Regent Business Centre, Jubilee Road Burgess Hill West Sussex RH 15 Tel. +44 (0)1444 871313 • Fax +44 (0)1444 871317 • E-Mail: sales@magnetro	

BULLETIN N°:

EFFECTIVE:

BE 51-647.5 SEPTEMBER 2014